# ■ hauraton



# **Contents**

Page content		Page
TOP X Information	Requirements, solutions and applications	3
	References of installed channel	4-5
	Features and benefits	6-7
TOP X System	TOP X system	8-9
TOP X Combi Article	Channel detail with galvanised grating	10
	Channel detail with black composite grating	11
TOP X Accessories	Connector, air traps, access covers and more	12
TOP X Installation	Guide for installation	13



The drainage channel for private driveways, courtyards, patios and gardens.

## 1 Requirements

Drainage channels in private areas must:

- continually withstand daily loads.
- be easy to transport and simple to install.
- be resistant to environmental effects (frost, heat and moisture).
- be visually pleasing.

## 2 Application areas

- predominately private areas
- garage entrances
- courtyard areas
- terraces
- gardens
- parks

#### 3 Solutions

Because of this the new TOP X channels are very suitable for the drainage of private areas

- high stability and functionality
- low weight
- preformed supports for simple pipe connection
- gratings made of recycled composite, galvanised steel or stainless steel



# TOP X REFERENCES








# **■** hauraton

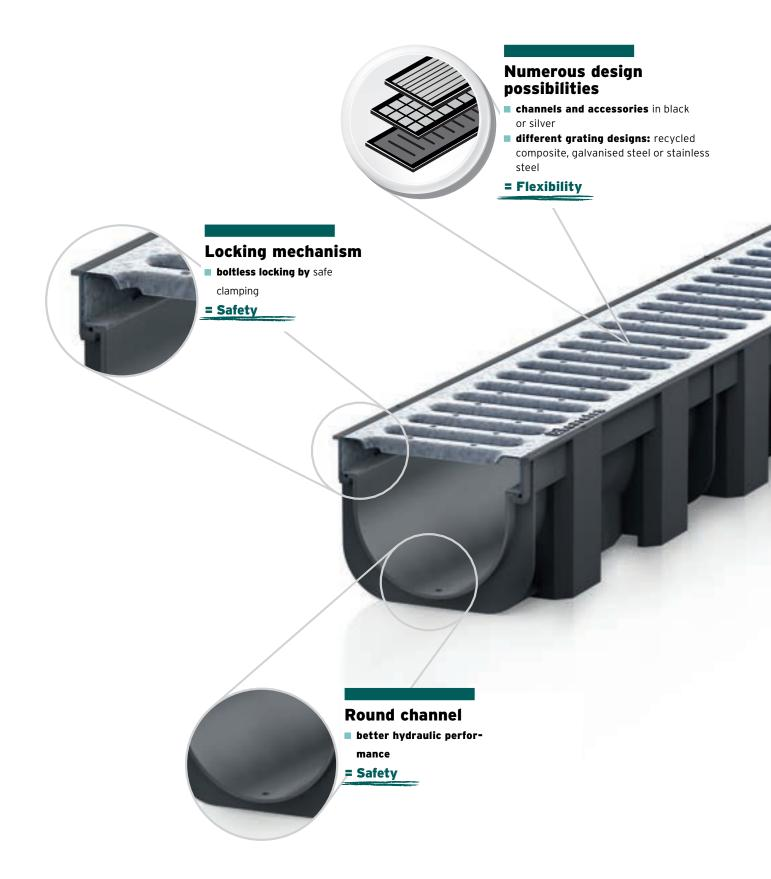









# The benefits of TOP X channels









The drainage channel for private driveways, courtyards, patios and gardens.

TOP X channels meet the requirements of DIN EN 1433 and are suitable for the following applications:

garage
terraces
courtyard entrances

TOP X channels are suitable for car traffic.

■ Channels made of PP recycled composite, according to EN 1433, CE-conform, with tongue and groove connection for exact installation

2

various grating options made of recycled composite (black or silver), galvanised steel or stainless steel 3

■ various connection possibilities through channel or universal box with or without leaf collector and foul air trap


4

■ TOP X universal box can be used as corner unit or trash box with or without foul air trap




closed end caps




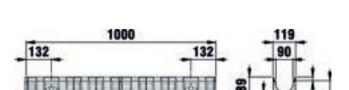


#### Complete accessories with assembly instruction: (available in black or silver)




## ${f TOP}$ ${f X}$ , combi article, PP channel with grating





Sectional drawing of Top X




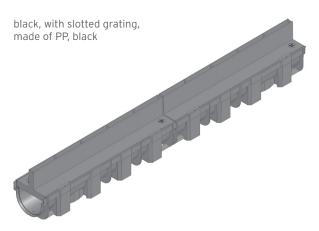
	Length mm	Width mm	Height mm	Drainage cross sec- tion cm²	Intake cross section cm²/m	Weight kg	Item No.
black, with slotted grating, galvanised	1000	119	89	45	256	1,9	44300
black, with slotted grating, stainless steel	1000	119	89	45	256	1,9	44303
silver, with slotted grating, galvanised	1000	119	89	45	256	1,9	44332
silver, with slotted grating, stainless steel	1000	119	89	45	256	1,9	44333



## **TOP X,** combi article, PP channel with grating







	Length mm	Width mm	Height mm	Drainage cross sec- tion cm²	Intake cross section cm²/m	Weight kg	Item No.
black, with mesh grating MW 8/21, made of PP, black	1000	119	89	45	505	1,6	44320
silver, with mesh grating MW 8/2, made of PP, silver	1000	119	89	45	505	1,6	44325
black, with slotted cover, made of PP, black	1000	119	147	45	118	1,5	44335

#### **TOP X, Accessories**



Connection set for channel with end caps, adapter, black, including assembly instruction



Connection set for channel with end caps, adapter, silver,



Connection set for channel with end caps, leaf trap, adaptincluding assembly instruction er, foul air trap, silver, including assembly instruction



TOP X universal box as corner unit, black, including assembly instruction



TOP X universal box as corner unit, silver, including assembly instruction



TOP X universal box, black, with connection set, end caps, leaf trap, foul air trap, including assembly instruction



Foul air trap for TOP X universal box



TOP X access cover for slotted grating, galvanised

	Length mm	Width mm	Height mm	Weight kg	Item No.
Connection set for channel with end caps, adapter, black, including assembly instruction	-	-	-	0,1	44340
Connection set for channel with end caps, adapter, silver, including assembly instruction	-	-	-	0,1	44341
Connection set for channel with end caps, leaf trap, adapter, foul air trap, black, including assembly instruction	-	-	-	0,5	44343
Connection set for channel with end caps, adapter, foul air trap, silver, including assembly instruction	-	-	-	0,5	44344
TOP X universal box as corner unit, black, including assembly instruction *	137	137	125	0,2	44360
TOP X universal box as corner unit, silver, including assembly instruction *	137	137	125	0,2	44365
TOP X universal box, black, with connection set, end caps, leaf trap, foul air trap, including assembly instruction	-	-	-	0,7	44346
TOP X universal box, silver, with connection set, end caps, leaf trap, foul air trap, including assembly instruction	-	-	-	0,7	44347
Foul air trap for TOP X universal box	-	-	-	0,1	44349
TOP X access cover for slotted cover, galvanised	500	124	58	3,5	44390



#### Quick and easy installation



Produce trench in which to lay channel with frost resistant sub base.



Fill with concrete and compress to foundation.



Produce connection openings.



Fit accessories.



Lay channels.



Haunch the concrete.



Install surface coating.

# **■** hauraton

